

Estas actividades están ordenadas según las necesidades que han ido surgiendo en las clases, por tanto podemos trabajarlas de muy diferentes maneras.

En la actividad del dictado se intenta que éste se trabaje de tres formas:

- 1.- a nivel oral (sin apoyos)
- 2.- a nivel de L.S.E. (sin apoyos)
- 3.- a nivel de Lectura labial (sin apoyos)

Si tienes otro tipo de idea para que se aprendan las partes de la cara, no dudes en ponerte en contacto conmigo.

Espero que te sirvan
Un saludo

Lucía Gómez García

E-mail:rincondelyiyo@orangemail.es



BOCA
boca



OJO
ojo



NARÍZ
nariz



OREJA
oreja



PELO
pelo



ESCRIBE



BOCA



OJO



NARÍZ



OREJA



PELO



ESCRIBE



boca



nariz



oreja





ojo



pelo



DIBUJA



OJO

ojo



BOCA

boca




NARÍZ

nariz



OREJA

oreja

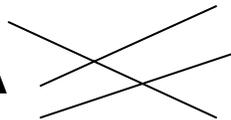


PELO

pelo



RELACIONA



Y ESCRIBE



PELO
pele

Blank lined box for writing.



BOCA
boca

Blank lined box for writing.



OREJA
oreja

Blank lined box for writing.



OJO
ojo

Blank lined box for writing.



NARÍZ
nariz

Blank lined box for writing.



ESCRIBE



p
p

n
n



o
o

B
B



o
o



ESCRIBE



Handwriting practice box for the letter 'e'. It contains two rows of three-lined paper. The top row has a cursive 'e' written on the top line. The bottom row has a cursive 'e' written on the bottom line.

Handwriting practice box for the letter 'n'. It contains two rows of three-lined paper. The top row has a cursive 'n' written on the top line. The bottom row has a cursive 'n' written on the bottom line.



Handwriting practice box for the letter 'o'. It contains two rows of three-lined paper. The top row has a cursive 'o' written on the top line. The bottom row has a cursive 'o' written on the bottom line.

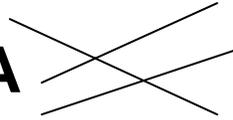
Handwriting practice box for the letter 'o'. It contains two rows of three-lined paper. The top row has a cursive 'o' written on the top line. The bottom row has a cursive 'o' written on the bottom line.



Handwriting practice box for the letter 'n'. It contains two rows of three-lined paper. The top row has a cursive 'n' written on the top line. The bottom row has a cursive 'n' written on the bottom line.



RELACIONA



Y ESCRIBE



OREJA

boca

PELO

nariz

OJO

oreja

BOCA

pelo

NARÍZ

ojo



RODEA LA CORRECTA

Y ESCRIBELA

OJO

BOCA

AJO OCHO

BACO VOCA

OJO OJIO

BOKA BOCA

OREJA

NARÍZ

OERJA OREAJ

NAIRZ NARÍZ

OREJA ORIJA

NARZ NAERI

PELO

PELO PEOL

PIELO PELLO



RODEA LA CORRECTA Y ESCRIBELA

naris



nariz

nasir

nazir

pele



peol

palo

eplo

oco



oso

oje

joo

oreca



orija

ojera

oreja

baca



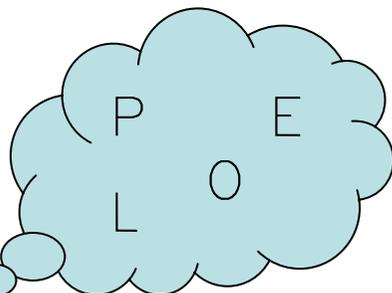



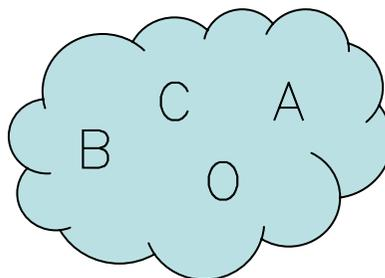


voca

boca

obca








UNE FORMANDO PALABRAS Y ESCRIBE





UNE FORMANDO PALABRAS Y ESCRIBE





ESCRIBE LAS PALABRAS



--	--	--	--



--	--	--	--	--



--	--	--	--	--



--	--	--	--



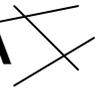
--	--	--



COMPLETA LAS PALABRAS



Y RELACIONA



O _ O



_ A _ IZ



O _ E _ A



_ O _ A



_ E _ O





COMPLETA LAS PALABRAS



Y RELACIONA



_re_a



r_l_



o_o



oc

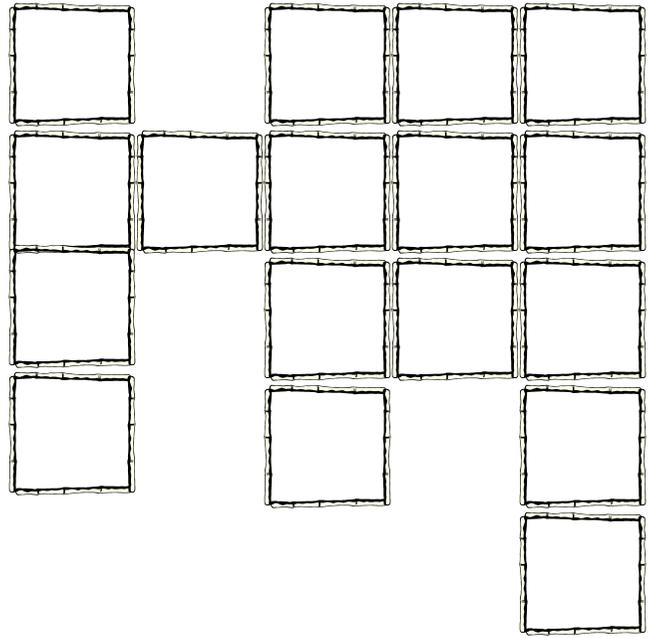




_ar_z





CRUCIGRAMA



SOPA DE LETRAS

N	E	E	R	O	Q	O	P
N	A	C	A	N	U	O	E
A	O	R	E	J	A	J	L
R	R	R	C	V	N	O	O
I	A	T	O	R	C	E	T
Z	Q	K	A	C	O	B	S



DICTADO

A large writing area with a blue border and a spiral binding on the left side. It contains ten horizontal lines for writing.

ADIVINA LA PALABRA ESCONDIDA

~~_____~~
 p u l c o

~~_____~~
 l e o n

m a n i a

a r e o

